PORTFOLIO

Applicant's Work

TAEHYUN BANG

201 Main Street, Columbia, NC 27925 785-917-8131 metalsmithbang@gmail.com

https://metalsmithbang.com

TABLE OF CONTENTS

1	Metal + Installation / Performance	1-8
2	Metal + Origami	9-13
3	Metal + Tableware	14-16
4	Metal + Commercial Designs	17-20

METAL + INSTALLATION / PERFORMANCE



No. 1
Grind an Axe to Make a Needle
(A needle and case)

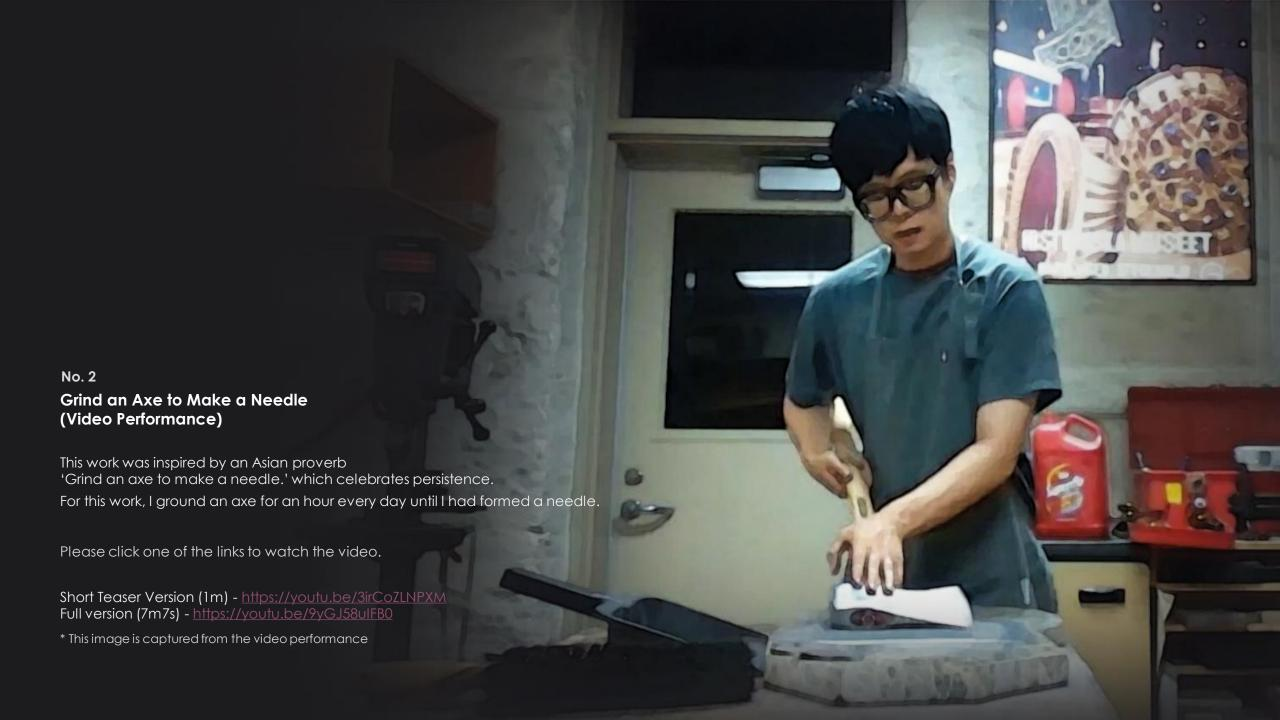
- A needle ground from an actual axe.

- A case containing steel dust residue from the grinding process.

- A case made of condensed steel dust and resin

Needle - 3" (76mm) Case - 3.5" X 2.8" X 2" (89 X 71 X 51 mm)

2016 - 2019





* This image is captured from the installation video.

Please click the link to watch the video (48s) - https://youtu.be/NRap2i0ujSk



No. 4 Singing Bowl (Object for melting performance)

Brass and Nickel sheet

Metal origami, Chasing & Repousse', Raising & Planishing

9" X 9" X 6" (230 X 230 X 153mm)

2019



No. 5 Visualized Agony (Object for melting performance)

Oil paint on Tin sheet
Chasing & Repousse', Raising & Planishing
8" X 8" X 8" (203 X 203 X 203mm)
2019









No. 6
Halo behind Singing Bowl
(Melting performance, Video Installaion)

I placed the hollow tin face over the skeleton inside the bowl. Then I heated the bowl from underneath. Slowly the tin began to melt and the face disappeared into the bowl allowing the skeleton to reappear.

This video symbolizes the moment when one's life transitions from agony to Nirvana. I projected the video as a circular shape on the far wall of the niche to signify a Buddha's halo.

^{*} This image is captured from the melting performance video.

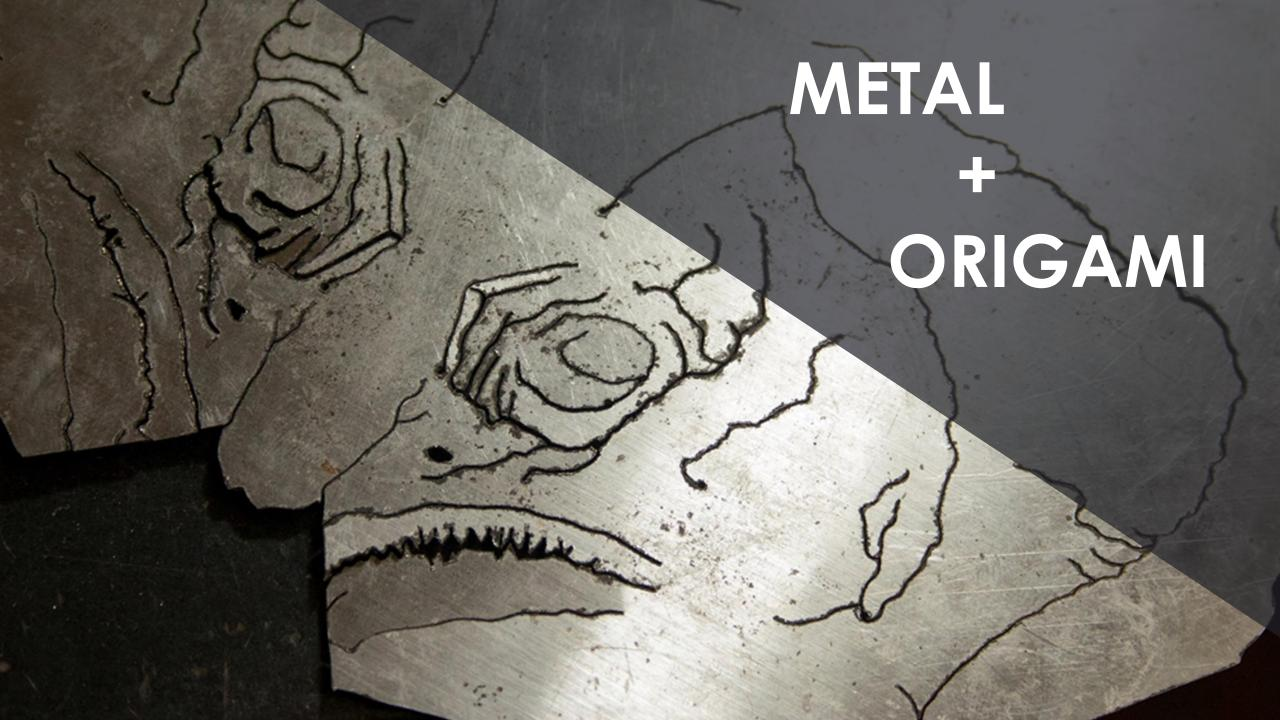


No. 7 Vomit it ! (Video projection on metalwork)

Oil paint on Copper and Nickel sheet, Laminated Plexiglass

Metal origami, Chasing & Repousse', Raising & Planishing 25" x 23" x 8" (635 x 585 x 203 mm)





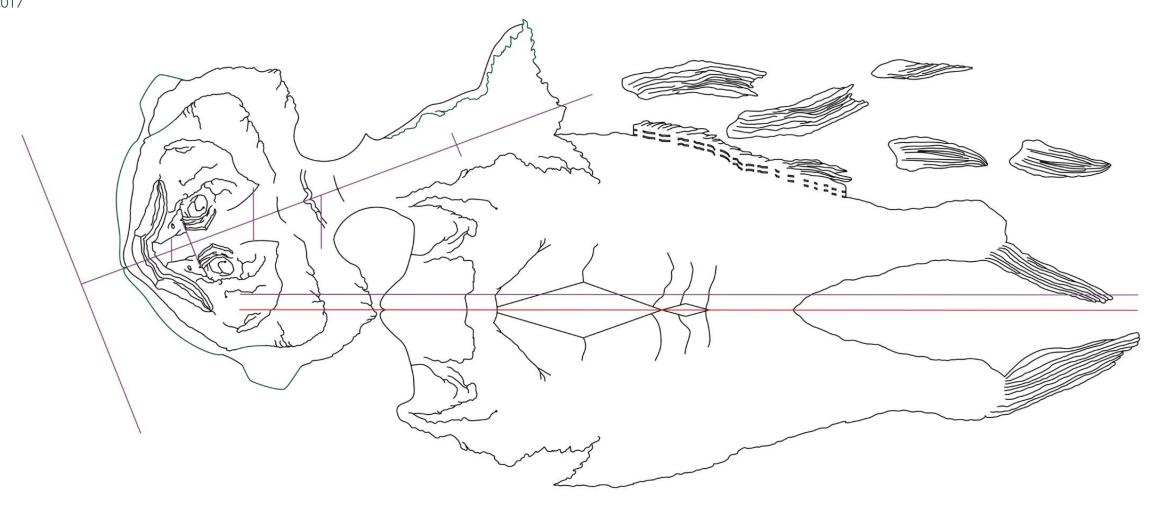


This work is inspired by an old Korean story about a strict miser who imagined the taste of a hung fish.

Long ago in Korea, the Miser hooked a fish and hung it from the ceiling, and to save money on food, he only allowed himself to imagine what it tasted like.

Likewise, I wanted to explore the utilitarian function of metalsmithing today by suggesting the physical sensation of imagined taste.

No. 10
Planar figure for Miser's Fish
CAD Drawing
2017



I used a CAD program(Rhinoceros) to make perfectly matching planar figure in paper from a 3D digital model. The paper template was used as a pattern for fabricating the fish form out of sheet metal, in a sense like metal origami.



No. 11 Frog out the Well: Obsession (Brooch)

Oil paint on Brass sheet Metal origami, Chasing & Repousse' 3" X 2.5" X 2" (76 X 63.5 X 51mm) 2019



No. 12 Road-Killed Squirrel (Brooch)

Oil paint on Nu-gold and Nickel sheets Metal origami, Chasing & Repousse', Marriage of metals 4" X 2" X 1" (101 X 51 X 25mm) 2017



No. 13 First Snowy Day (Brooch)

Sterling silver and Nickel sheet Digital print on metal, Metal origami 1.5" X 3.5" X 0.6" (38 X 89 X 15mm) 2014

METAL + HOLLOWWARE TABLEWARE





No. 14 Bottari (Korean for Package)

Copper sheet
Fold-forming, Chasing & Repousse', Raising & Planishing
5" X 5" X 5" (127 X 127 X 127mm) each
2014

Korea has a long tradition of gift packaging that uses a single piece of fabric.

Through these pieces, I have translated this tradition into my own
metalsmithing language by hammering and tying metal sheet to create
hollow containers filled with warmhearted values





No. 15 Gap is Closed (Tea pot)

Copper sheet, Walnut
Raising & Planishing, Metal fabrication
9" X 4.5" X 7" (229 X 114 X 178mm)
2014



No. 17 Dotted Line Maker

Silicone, Brass Water-jet cutting, Lathe turning 3" X 1.5" X 2.5" (76 X 38 X 63.5mm) 2013







No. 18 Upcycled Bicycle (Stand Light)

Scrap bicycle units, LED light Welding, Powder coating 15" X 8" X 21" (381 X 203 X 533mm) 2014

During 2014-2016, I participated a furniture business (Circle Activity) in South Korea. We collected scrap bicycles and I refabricated the units to make utilitarian use,

No. 19 Upcycled Bicycle (Book Shelf Series)

Scrap bicycle units Welding, Forging, Powder coating 15" X 18" X 12" (381 X 457 X 305mm) each 2014









Modeled by Rhinoceros, Rendered by V-Ray, Edited by Photoshop Fresh water pearl, 14K White gold

Design and Rendering by Taehyun Bang Produced by MAADSTUDIO

Necklace – 16.5" (42cm) Bracelet – 7" (18cm) 2015



I also worked as a Jewelry designer at MAADSTUDIO. (Seoul, South Korea, 2014-2016.)

These images are set of the products that I designed.

Copyright for the product and the image is reserved by MAADSTUDIO.

Documentation Script (Portfolio No.1 – 6)

1



Grind an Axe to make a Needle

Size of the Needle – 3" (76mm)

Size of the Case - 3.5" X 2.8" X 2" (89 X 71 X 51 mm)

Medium: An actual Axe

Condensed Steel dust from grinding process, Brass

Year of Completion: 2019

2



Video Performance to make a Needle

Produced, Recorded, Edited by Taehyun Bang

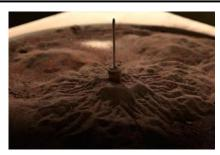
Duration: 1m (Short Teaser) - https://youtu.be/3irCoZLNPXM

7m 7s (Full Version) - https://youtu.be/9yGJ58uIFB0

243h (Original Version)

Year of Completion: 2019

3



Video of Installtionfor a Needle

Produced, Edited by Taehyun Bang

Recorded by Brian Christopher Hawkins

Duration: 48s - https://youtu.be/NRap2i0ujSk

Size for total installation: 18" x 18" x 44" (457 x 457 x 1117 mm)

Date for installation: March 28 - April 4, 2019

4



Singing Bowl (Object for melting performance)

Size: 9" X 9" X 6" (230 X 230 X 153mm)

Medium: Brass and Nickel sheet

Technique: Metal origami, Chasing & Repousse'

Raising & Planishing

Year of Completion: 2019

5



Visualized Agony(Object for melting performance)

Size: 9" X 9" X 6" (230 X 230 X 153mm)

Medium: Oil paint on Tin sheet

Technique: Chasing & Repousse', Raising & Planishing

Year of Completion: 2019

6



Halo behind the Singing Bowl (Video Installation)

Produced, Edited, Music by Taehyun Bang

Recorded by F.C ZUKE (Bryce Heesacker)

Duration: 6m 7s - https://youtu.be/kkQpTGrDjAg

Date for installation: March 28 - April 4, 2019

Documentation Script (Portfolio No.7 – 12)

7



Vomit it! (Video projection on metalwork)

Size: 25" x 23" x 8" (635 x 585 x 203 mm)

Medium: Oil paint on Copper and Nickel sheet, Plexiglass

Technique: Metal origami, Chasing & Repousse'

Raising & Planishing

Year of Completion: 2019

8



Vomit It! (Detail)

Detail shot for previous image (Portfolio No.7)

9




Miser's Fish

Size: 23" X 5" X 3" (584 X 127 X 76mm)

Medium: Oil paint on Aluminum sheet, Raffia
Technique: Metal origami, Chasing & Repousse'

Year of Completion: 2017

10



Planar Figure for Miser's Fish

CAD drawing to make previous work (Portfolio No.9)

Tool: Rhinoceros, Adobe Illustrator

Year of Completion: 2017

11



Frog out the Well: Obsession (Brooch)

Size: 3" X 2.5" X 2" (76 X 63.5 X 51mm)

Medium: Oil paint on Brass sheet

Technique: Metal origami, Chasing & Repousse'

Year of Completion: 2019

12



Road-Killed Squirrel (Brooch)

Size: 4" X 2" X 1" (101 X 51 X 25mm)

Medium: Oil paint on Nu-gold and Nickel sheet Technique: Metal origami, Chasing & Repousse'

Marriage of metals

Year of Completion: 2017

Documentation Script (Portfolio No.13 – 18)

13



First Snowy Day (Brooch)

Size: 1.5" X 3.5" X 0.6" (38 X 89 X 15mm) Medium: Sterling silver and Nickel sheet

Technique: Digital print on metal, Metal origami

Year of Completion: 2014

14



Bottari (Korean for Package)

Size: 5" X 5" X 5" (127 X 127 X 127mm) each

Medium: Copper sheet

Technique: Fold-forming, Chasing & Repousse'

Year of Completion: 2014

15



Gap is Closed (Tea pot)

Size: 9" X 4.5" X 7" (229 X 114 X 178mm)

Medium: Copper sheet, Walnut

Technique: Raising & Planishing, Metal fabrication

Year of Completion: 2014

16



Cutlery Set

Size: Approximately 6" X 3" X 3.5" (152 X 76 X 89mm) each

Medium: Stainless steel

Technique: Laser cutting, Forging, Heat patination

Year of Completion: 2013

17



Dotted Line Maker

Size: 3" X 1.5" X 2.5" (76 X 38 X 63.5mm)

Medium: Silicone, Brass

Technique: Water-jet cutting, Lathe turning

Year of Completion: 2013

18



Upcycled Bicycle (Stand Light)

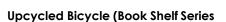
Size: 15" X 8" X 21" (381 X 203 X 533mm)

Medium: Scrap bicycle units, LED light


Technique: Welding, Powder coating

Year of Completion: 2014

19



Scrap bicycle units Welding, Forging, Powder coating 15" X 18" X 12" (381 X 457 X 305mm) each 2014



20



Pearl Stick Series (Rendered Image)

Modeled by Rhinoceros, Rendered by V-ray, Edited by Adobe Photoshop

Size: Necklace - 16.5" (42cm), Bracelet - 7" (18cm)

Medium: Fresh water Pearl, 14K White gold

Year of Completion: 2015

Produced by MAADSTUDIO, Design & Rendered by Taehyun Bang

(Copyright for the product and the image is reserved by MAADSTUDIO.)